
Century Prints-Trellis





Tracery Quilt designed by: Giucy Giuce • Quilt Size: **60'' x 60''** Skill Level: **Beginner • andoverfabrics.com**



Free Pattern Download Available

1384 Broadway New York, NY 10018 Tel. (800) 223-5678 • andoverfabrics.com

Tracery Quilt

Introducing Andover Fabrics new collection: **Century Prints-Trellis** by Sarah Golden Quilt designed by Giucy Giuce

Quilt finishes 60" x 60" 10 Block Y: 6" x 6" 45 Block Z: 6" x 6"

An unusual palette of subtle tones paired with neutrals gives this easy throw-size quilt its charm. Mix up the prints as you wish to make this quilt uniquely yours.

Cutting Directions

Note: Read assembly directions before cutting patches. All measurements are cut sizes and include ¹/4" seam allowances. A fat ¹/₈ is a 9" x 20"-22" cut of fabric. WOF designates the width of fabric from selvedge to selvedge (approximately 42" wide).

Fabric A

- Cut (5) strips $6\frac{1}{2}$ " x $30\frac{1}{2}$ ", cut crosswise Cut (2 strips $6\frac{1}{2}$ " x $24\frac{1}{2}$ ", cut crosswise
- Cut (2) strips $6\frac{1}{2}$ x $2\frac{4}{2}$, cut crosswise Cut (2) strips $6\frac{1}{2}$ x $18\frac{1}{2}$, cut crosswise
- Cut (2) strips $6\frac{1}{2}$ x $12\frac{1}{2}$, cut crosswise
- Cut (2) squares $6^{1}/2'' \ge 6^{1}/2''$
- Cut (7) squares 7" x 7", cut in half diagonally to make 14 half-square triangles (need 13)

Fabric B

Cut (23) squares 7" x 7", cut in half diagonally to make 46 half-square triangles (need 45)

18 Prints From each:

Cut (1-2) squares 7" x 7" (26 total squares), cut in half diagonally to make 52 half-square triangles

Binding

Cut (7) strips $2\frac{1}{2}$ " x WOF for binding

Backing

Cut (2) panels 34" x 68", pieced to fit quilt top with overlap on all sides

Fabric Requirements

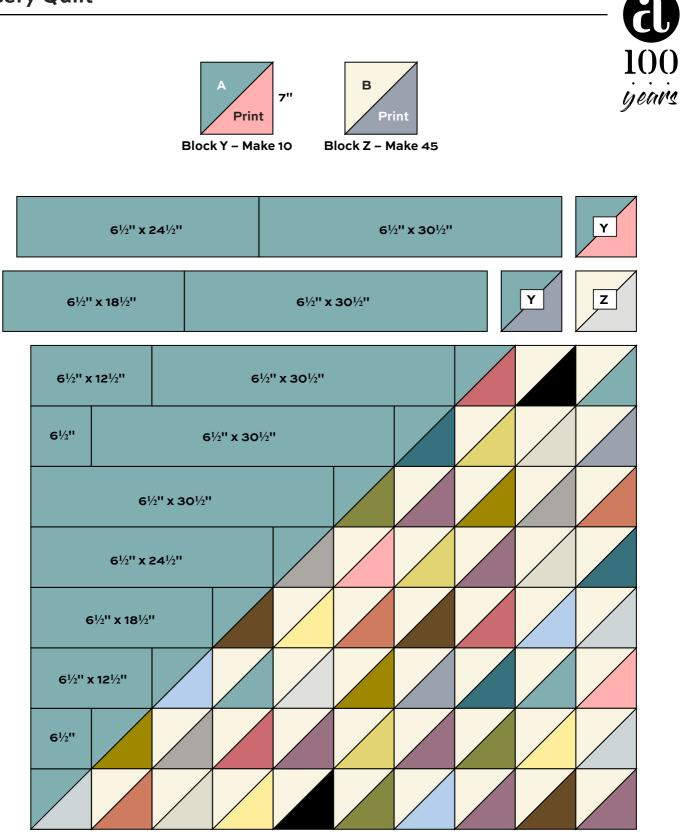
		Yardage	Fabric
Fabric A	background	2 yards	CS 41 Faded
Fabric B	blocks	1 yard	CS 40 Cream
18 Prints	blocks	fat ¼ yard ea	
CS	40 Brass CS 40	0 Cocoa *CS 4	0 Isle
CS	40 Pink Lemona	de CS 41 Clay	CS 41 Leaf
CS	41 Oyster CS 4	1 Pressed Flowe	er CS 42 Graphite
CS	42 Sky **CS 42	2 Storm CS 42	Sulfur
CS	42 Terracotta	CS 43 Butter (CS 43 Black
CS	43 Cloud CS 4	3 Jalapeno CS	43 Truffle
Binding		5⁄8 yard	*CS 40 Isle
Backing		4 yards	**CS 42 Storm

Making the Quilt

- Referring to the Block Y diagram, join a print triangle with a Fabric A triangle to make a square. Press the seam allowances to one side. Trim the block to 6¹/₂" as needed. Make 10 Block Y.
- 2. Referring to the Block Z diagram, join a print triangle with a Fabric B triangle. Refer to the quilt photograph to make the blocks as shown, or make 2-3 blocks from each print as you wish. Make a total of 45 Block Z. Trim blocks to 6¹/₂" as needed.
- **3.** Arrange the Fabric A strips and blocks into 10 rows as shown in the Quilt Diagram. Be sure to rotate the blocks as shown. Join the strips and blocks into rows. Join the rows.

Finishing the Quilt

4. Layer the quilt with batting and backing and baste. Quilt around the strips and block patches. Or, quilt an overall design as you wish. Bind to finish the quilt.




Quilt Diagram


Century Prints-Trellis

SARAH GOLDEN






CS 40 Brass



CS 40 Cocoa



CS 40 Cream



CS 40 Isle



andover : makower uk

CS 40 Pink Lemonade



CS 41 Clay



CS 41 Faded




CS 41 Leaf




CS 41 Oyster



CS 41 Pressed Flower




CS 42 Sky



CS 42 Terracotta





CS 43 Black

CS 43 Cloud

and the second second	
the second second	in the second
and the second second	
and the second s	10 B.C. 19
-	South and the second second
and the second se	
	and the second se
	and the second se
	and the second se

CS 43 Jalapeno

	the second se	
		the second se
	the second se	a second s
and the second se	the second se	and the second se
	the second se	and the second se
and the second se	Name of Concession, Name of Street, or other	Carl Street Stre
and the second s	Charles and the	A Designation of the local data in the local dat
	The second se	and the second se
and the second se	Sector Se	and the owner of the
and the second se		the state of the
and the second second second second	-	
and the second se		and the second se
the second se	-	
and the second se		in the second
	and the second	
	and a second	A CONTRACT OF A
	the second se	
	1.0	The second se
	and the second se	and the second se
and the second		and the second se
	the second se	In the second se
and the second		the second se
the second se		the subscription of the local division of the local division of the local division of the local division of the
and the second		Street, Square, Square
and the second division of the second divisio	and the second se	
	661	
CS 12T	ruttla	

S 43 Truffle

All fabrics are used in quilt pattern. Fabrics shown are 50% of actual size.

Free Pattern Download Available

1384 Broadway New York, NY 10018 Tel. (800) 223-5678 • and overfabrics.com